# VOLVO PENTA INDUSTRIAL DIESEL<br/> TAD1660-1662VE

TAD1660-1662VE is a powerful, reliable and economical Versatile Diesel Engine range built on the Volvo in-line six concept.

### Low cost of ownership

World class fuel efficiency combined with a reliable engine aftertreatment system gives high uptime as well as low cost of ownership. No downtime for regeneration or decreased service intervals compared with current engine program.

# Compact and simple installation

SCR technology selected by Volvo does not increase amount of cooling capacity needed. As optional equipment all material needed in order to install the engine can be ordered from Volvo Penta. Installation guidelines as well as drawings and CAD models are easy to access. The result is an engine and aftertreatment system that is easy to install with minor impact on existing machine layout.

# Durability & low noise

Long experince with SCR systems in combination with base engine development reduces risk of downtime. Well-balanced to produce smooth and vibrationfree operation with low noise

# Power and torque

Maximum power and torque available at low rpm. As a result noice as well as fuel consumption is very low. Useful engine speed for the TAD1660-1662VE is due to power and torque layout very flexible.

#### Low exhaust emission

Efficient injection as well as robust engine design in combination with SCR technology contributes to excellent combustion and low fuel consumption. TAD1660-1662 VE complies with EU Stage 3b / EPA Tier 4i emissions.

# Easy service & maintenance

Easily accessible service and maintenance points contribute to the ease of service of the engine. As optional equipment possible to remote mount filters and service points.



# Features & Benefits

- Low cost of ownership and operation due to SCR technology
- Proven and straight-forward design
- Compact and simple installation
- High power and torque available at low engine speed
- Complies with EU Stage 3b / EPA Tier 4i
- Wide range of optional equipment, please see order specification

# Technical description

#### Engine and block

- Cast iron cylinder block
- Wet, replaceable cylinder liners
- Replaceable valve guides and valve seats
- Over head camshaft and four valves per cylinder

#### Lubrication system

- Full flow disposable spin-on oil filter, for extra high filtration
- Gear type lubricating oil pump, gear driven by the transmission
- Oil level sensor at startup

#### Fuel system

- Electronic high pressure unit injectors
- Fuel prefilter with water separator and waterin-fuel indicator / alarm
- Gear driven low-pressure fuel pump
- Fine fuel filter with manual feed pump and fuel pressure switch

#### **Cooling system**

- Available as Power pack or base engine.
- Belt driven coolant pump with high degree of efficiency
- Turbo charger
- Electronically controlled Waste-gate

#### Electrical system

- Engine Management System 2 (EMS 2), an electronically controlled processing system which optimizes engine performance.
- The instruments and controls connect to the engine via the CAN SAE J1939 interface. Options for engine control equipment.

#### Engine aftertreatment system

- Emission levels compliance through SCR technology
- Several DEF tanks available as options
   Possibility to offer a wide range of installa-
- tion material needed



# TAD1660-1662VE

# **Technical Data**

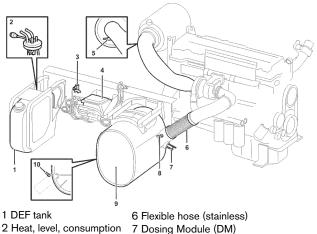
General	
Engine designation	TAD1660-1662VE
No. of cylinders and configuration	
Method of operation	4-stroke
Bore, mm (in.)	
Stroke, mm (in.)	
Displacement, I (in <sup>3</sup> )	
Compression ratio	
Wet weight, engine only, kg (lb)	
Oil system capacity incl filters, liter (US gal)	

Engine	kW	Нр	rpm	Nm
TAD1660VE	405	551	1900	2700
TAD1661VE	450	612	1800	2858
TAD1662VE	515	700	1800	3160

For details see Technical Data

#### Main components

The illustration shows the main components of the aftertreatment system and its piping connections.



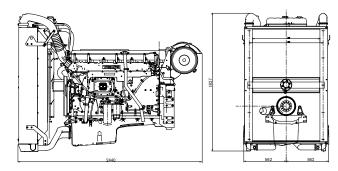
3 Warm-up valve

5 Humidity sensor

4 Supply Module (SM)

- 8 Temperature sensor
- 9 SCR muffler 10 NOx sensor, exhaust pipe outlet.

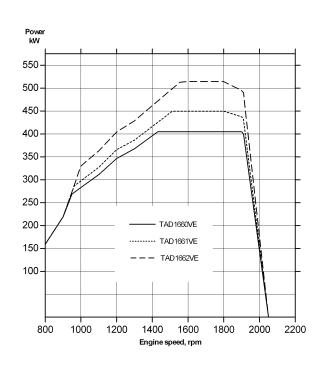
#### Dimensions TAD1660-1662VE Not for installation

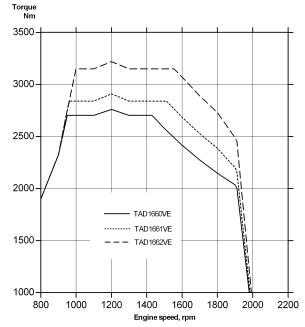


Note! Not all models, standard equipment and accessories are available in all countries. All specifications are subject to change without notice. The engine illustrated may not be entirely identical to production standard engines.

#### **Power Standards**

The engine performance corresponds to ISO 3046, BS 5514 and DIN 6271. The technical data applies to an engine without cooling fan and operating on a fuel with calorific value of 42.7 MJ/kg (18360 BTU/lb) and a density of 0.84 kg/litre (7.01 lb/US gal, 8.42 lb/lmp gal), also where this involves a deviation from the standards.







AB Volvo Penta SE-405 08 Göteborg, Sweden www.volvopenta.com